

October 2019

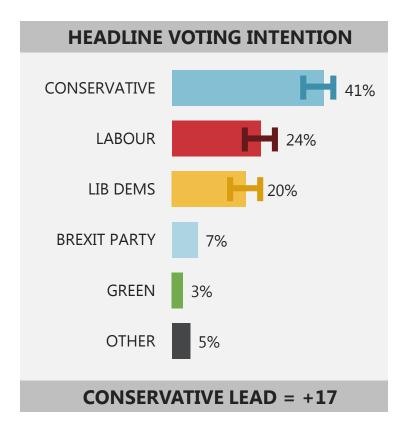
VOTING INTENTIONS

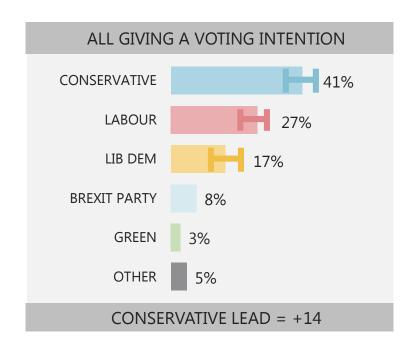




## **Voting Intention: October 2019**

#### HOW WOULD YOU VOTE IF THERE WERE A GENERAL ELECTION TOMORROW?







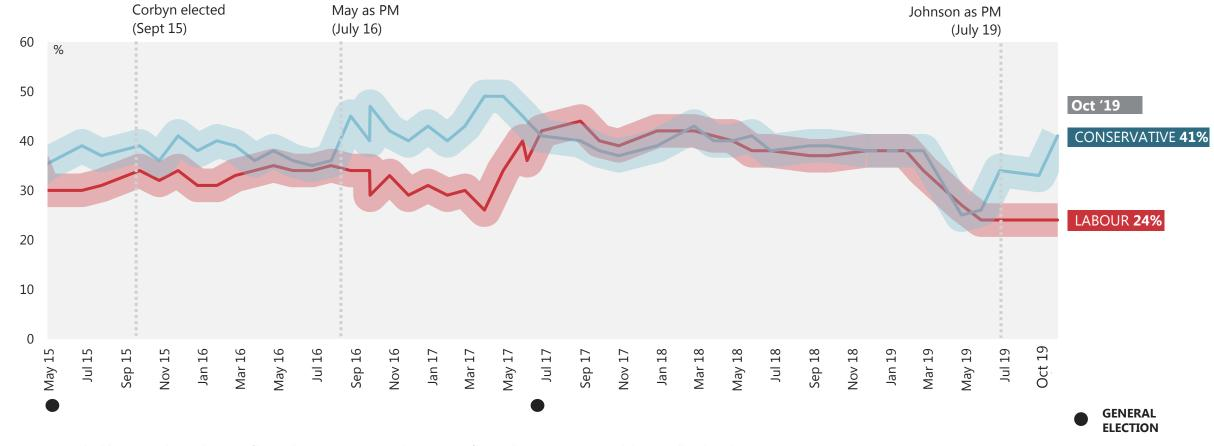
**Base:** 1,001 British adults 18+, 25-28 October 2019; Headline Voting Intention: all 9/10 certain to vote and always/usually/it depends vote in General Elections = 791 Margin of error is displayed at +/- 4% All polls are subject to a wide range of potential sources of error. On the basis of the historical record of the polls at recent general elections, there is a 9 in 10 chance that the true value of a party's support lies within 4 points of the estimates provided by this poll, and a 2 in 3 chance that they lie within 2 points. This is especially important to keep in mind when calculating party lead figures.

Ipsos MORI

Source: Ipsos MORI Political Monitor

### **Headline voting intention: Since 2015 General Election**

#### HOW WOULD YOU VOTE IF THERE WERE A GENERAL ELECTION TOMORROW?



Base: c. 800 British adults; Prior to July 2015 the turnout filter is "All certain to vote"; From July 2015 turnout filter is "all 9/10 certain to vote and always/usually/it depends vote in General Elections. Note small change in methodology in approach to prompting Brexit Party in July 2019

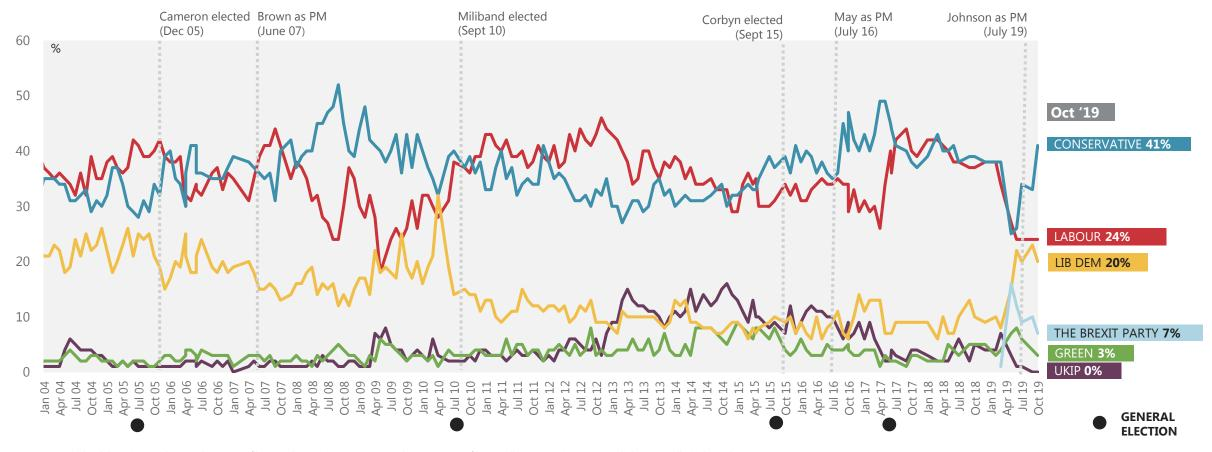
sos Ipsos MORI

Source: Ipsos MORI Political Monitor



### **Headline voting intention: January '04 – October '19**

#### HOW WOULD YOU VOTE IF THERE WERE A GENERAL ELECTION TOMORROW?



Base: c. 800 British adults; Prior to July 2015 the turnout filter is "All certain to vote"; From July 2015 turnout filter is "all 9/10 certain to vote and always/usually/it depends vote in General Elections. Note small change in methodology in approach to prompting Brexit Party in July 2019

Source: Ipsos MORI Political Monitor



**Ipsos MORI** 



SATISFACTION
WITH GOVERNMENT

AND PARTY
LEADERS

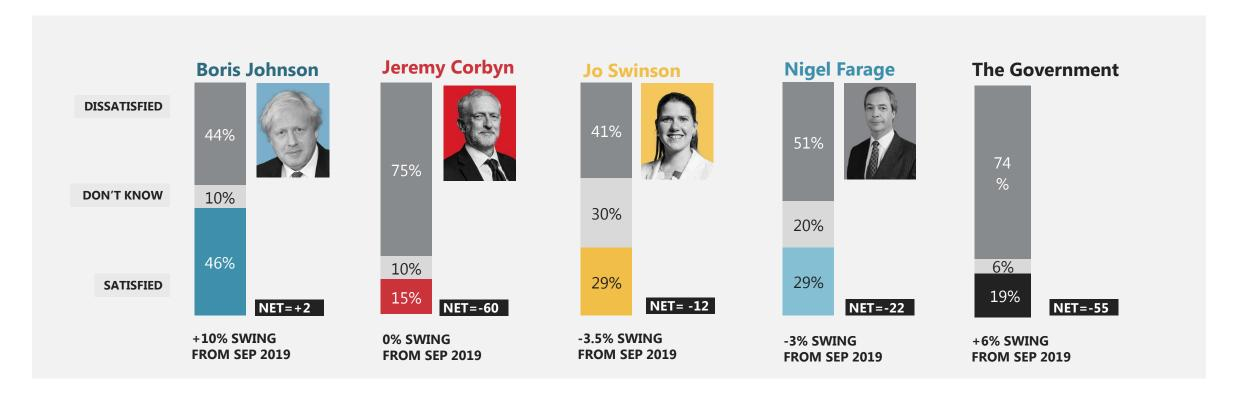




### Satisfaction with leaders and the Government: October 2019

ARE YOU SATISFIED OR DISSATISFIED WITH THE WAY.... IS RUNNING THE COUNTRY / DOING HIS/HER JOB

AS PRIME MINISTER /LEADER OF THE LABOUR PARTY/LEADER OF THE LIBERAL DEMOCRATS/ LEADER OF THE BREXIT PARTY?



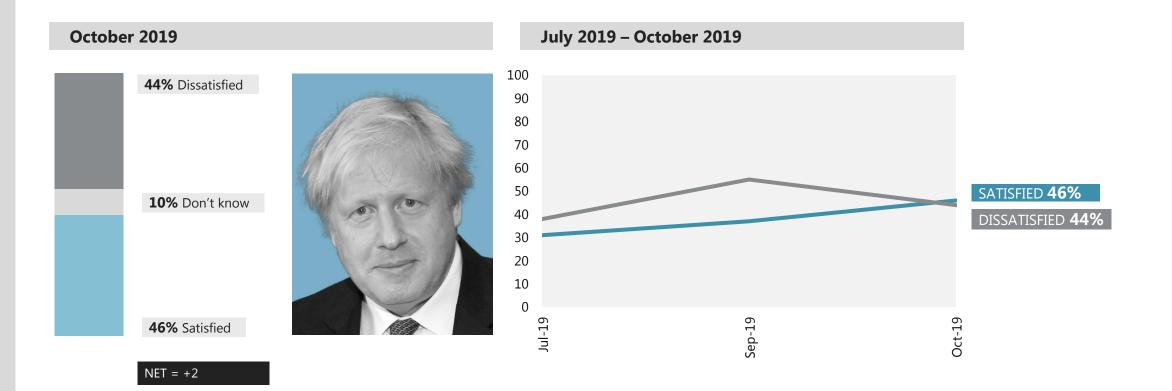
**Base:** 1,001 British adults 18+25-28 October 2019. Swing is calculated as the average of change in % "satisfied" and % "dissatisfied"



**Ipsos MORI** 

## **Boris Johnson Satisfaction**

#### ARE YOU SATISFIED OR DISSATISFIED WITH THE WAY BORIS JOHNSON IS DOING HIS JOB AS PRIME MINISTER?



Base: 1,001 British adults 18+, 25-28 October 2019

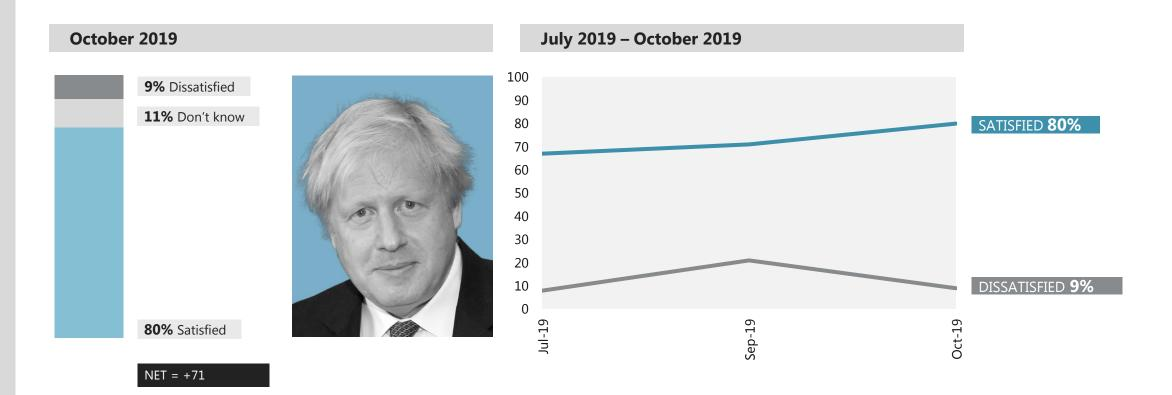


**Ipsos MORI** 

**Source:** Ipsos MORI Political Monitor

## **Boris Johnson Satisfaction among Conservative supporters**

ARE YOU SATISFIED OR DISSATISFIED WITH THE WAY BORIS JOHNSON IS DOING HIS JOB AS PRIME MINISTER?



Base: 369 Conservative party supporters 18+, 25-28 October 2019

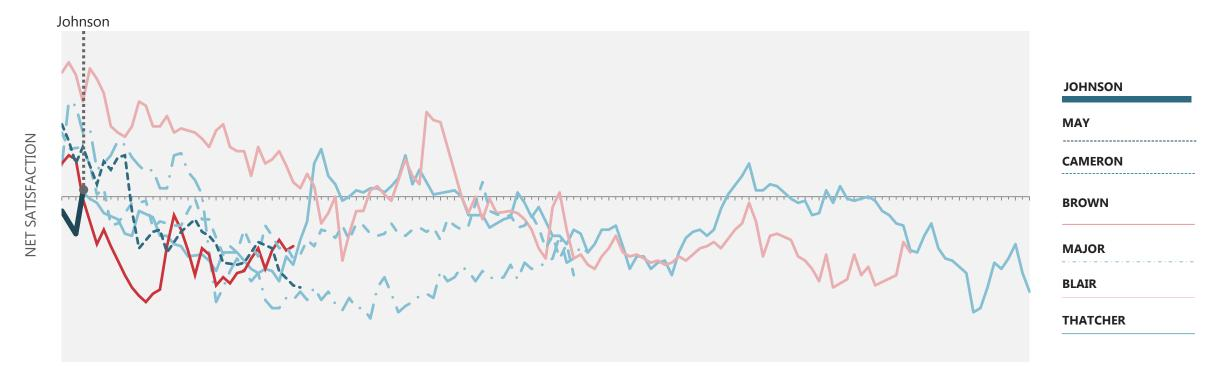


**Ipsos MORI** 

Source: Ipsos MORI Political Monitor

### **Net satisfaction with Prime Ministers (1979-2019)**

#### HOW SATISFIED OR DISSATISFIED ARE YOU WITH THE WAY ... IS DOING HIS/HER JOB AS PRIME MINISTER?



#### NUMBER OF MONTHS AFTER BECOMING PRIME MINISTER

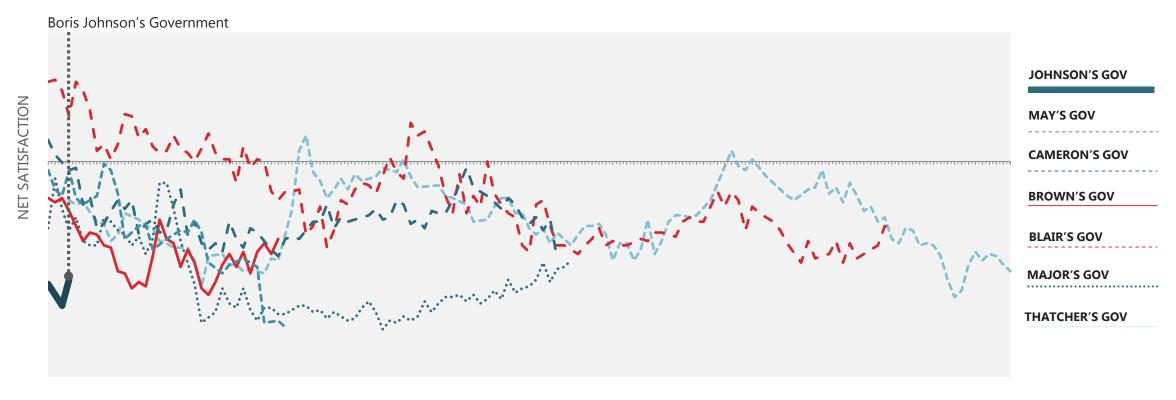
Note: Data collected prior to February 2008 was collected via face-to-face methodology; data collected from February 2008 was via telephone

Base: c.1,000 British adults each month



### Net satisfaction with the Government (1979 – 2019)

#### HOW SATISFIED OR DISSATISFIED ARE YOU WITH THE WAY THE GOVERNMENT IS RUNNING THE COUNTRY?



#### NUMBER OF MONTHS AFTER ASSUMING GOVERNMENT

Note: Data collected prior to February 2008 was collected via face-to-face methodology; data collected from February 2008 was via telephone

Base: c.1,000 British adults each month



## Jeremy Corbyn Satisfaction

#### ARE YOU SATISFIED OR DISSATISFIED WITH THE WAY JEREMY CORBYN IS DOING HIS JOB AS LEADER OF THE LABOUR PARTY?

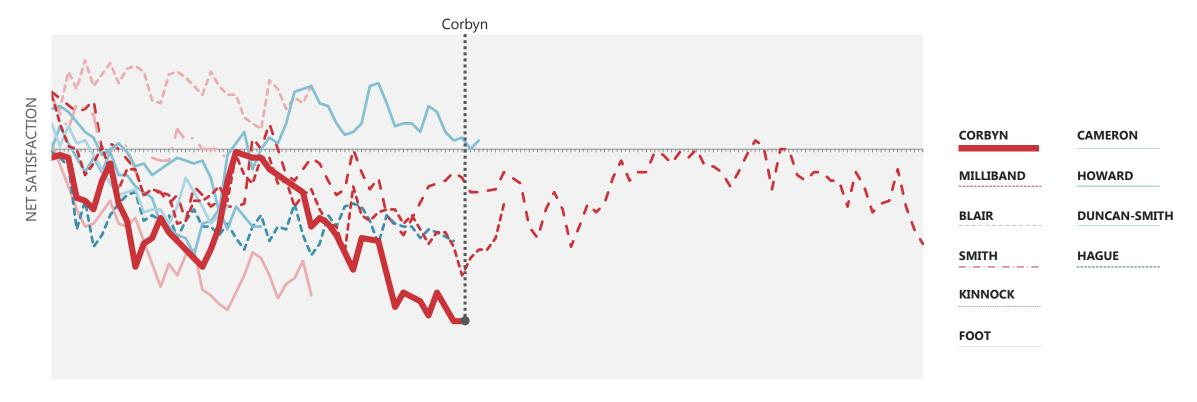
#### October 2019 **September 2015 – October 2019** 100 90 **75%** Dissatisfied 80 DISSATISFIED **75%** 70 60 50 40 30 20 SATISFIED **15%** 10 10% Don't know Sep-18 Jun-16 Dec-17 Jun-18 Dec-16 Jun-17 Sep-17 Mar-18 Dec-18 **15%** Satisfied NET = -60

Base: 1,001 British adults 18+ 25-28 October 2019



### **Net satisfaction with Opposition Leaders (1980 – 2019)**

#### HOW SATISFIED OR DISSATISFIED ARE YOU WITH THE WAY ... IS DOING HIS JOB AS LEADER OF THE ... PARTY?



#### NUMBER OF MONTHS AFTER BECOMING OPPOSITION LEADER

Note: Data collected prior to February 2008 was collected via face-to-face methodology; data collected from February 2008 was via telephone

Base: c.1,000 British adults each month



## Satisfaction with Leader of the Opposition

#### HOW SATISFIED OR DISSATISFIED ARE YOU WITH THE WAY ... IS DOING HIS JOB AS LEADER OF THE ... PARTY?

Worst score each received during their time as Leader of the Opposition

SATISFIED % DISSATISFIED % SATISFIED Blair (Sep 96) +7 35% 42% Smith (May 93) -8 41% 33% **Thatcher** (Mar 77) 51% 36% -15 **Cameron** (Sep 07) 45% 23% -22 **Howard** (Jun 05) 49% 23% -26 Kinnock (Dec 88) 61% 27% -34 **Duncan-Smith** (Feb 03) 53% 16% -37 Hague (Jan 00) 56% 19% -37 Miliband (Nov 14) 65% 21% -44 69% 13% Foot (Aug 82) -56 Corbyn (Oct 19) 75% 15% -60



**Note:** Data was collected within a month of each Prime Minister taking office, apart from Margaret Thatcher who became PM in May 1979 but the first Ipsos MORI political monitor did not run until August 1979. Data collected prior to February 2008 was collected via face-to-face methodology; data collected from February 2008 was via telephone

Source: Ipsos MORI Political Monitor

Base: c.1,000 British adults each month

## Jeremy Corbyn | Satisfaction amongst Labour supporters

ARE YOU SATISFIED OR DISSATISFIED WITH THE WAY JEREMY CORBYN IS DOING HIS JOB AS LEADER OF THE LABOUR PARTY?

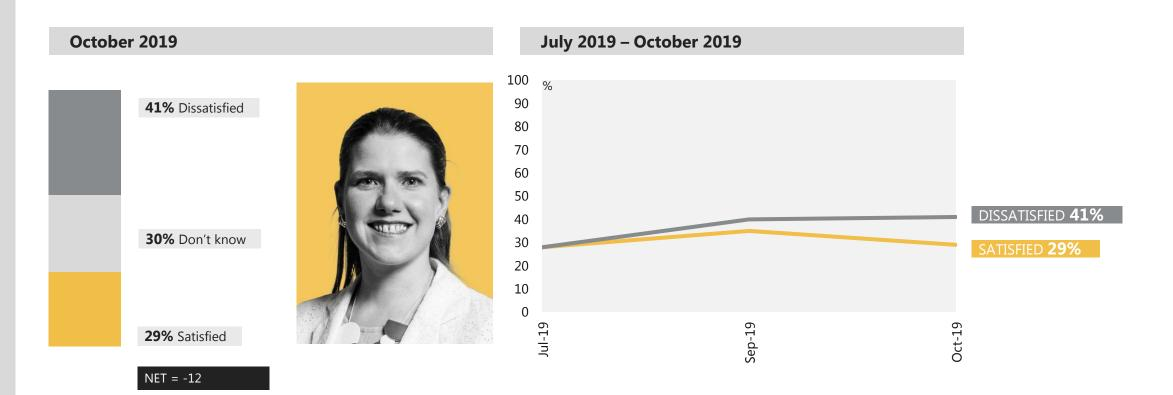
#### October 2019 **September 2015 – October 2019** 100 90 **49%** Dissatisfied 80 70 60 50 40 **5%** Don't know 30 20 10 Dec-16 Jun-17 Jun-18 46% Satisfied NET = -3

Base: 195 Labour supporters 18+ 25-28 October 2019



## Jo Swinson Satisfaction

#### ARE YOU SATISFIED OR DISSATISFIED WITH THE WAY JO SWINSON IS DOING HER JOB AS LEADER OF THE LIBERAL DEMOCRATS?



Base: 1,001 British adults 18+, 25-28 October 2019



October 2019

## ECONOMIC OPTIMISM









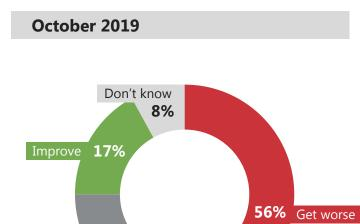




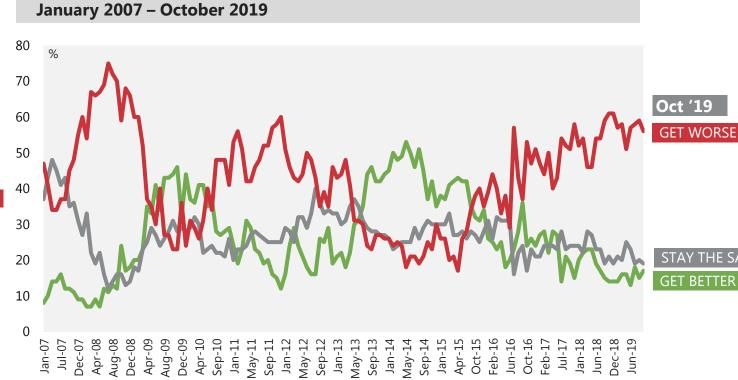


## **Economic Optimism Index**

## DO YOU THINK THAT THE GENERAL ECONOMIC CONDITION OF THE COUNTRY WILL IMPROVE, STAY THE SAME OR GET WORSE OVER THE NEXT 12 MONTHS?







Source: Ipsos MORI Political Monitor

Base: 1,001 British adults 18+, 25-28 October 2019



Stay the same 19%

### **Economic Optimism Index – 1998-2019**

DO YOU THINK THAT THE GENERAL ECONOMIC CONDITION OF THE COUNTRY WILL IMPROVE, STAY THE SAME OR GET WORSE OVER THE NEXT 12 MONTHS?



Base: c.1,000 British adults each month

Source: Ipsos MORI Political Monitor



October 2019

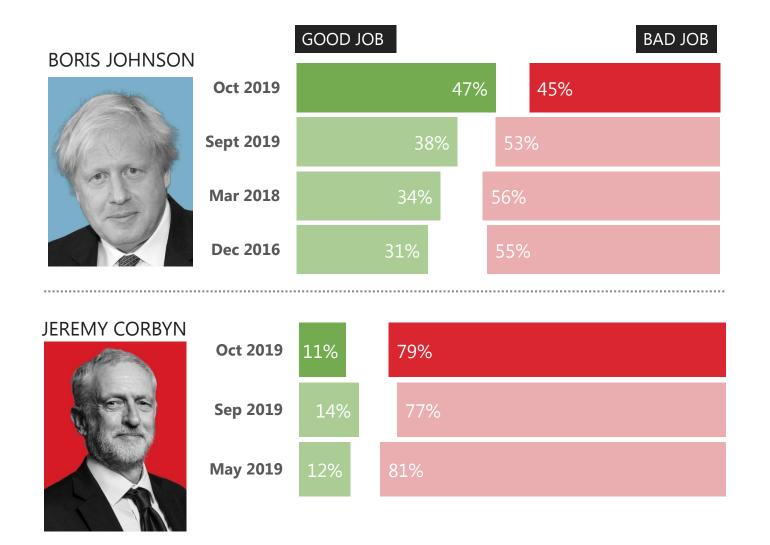
**BREXIT** 





# Handling Britain's exit from the European Union

DO YOU THINK EACH OF
THE FOLLOWING HAS DONE
A GOOD JOB OR A BAD JOB
AT HANDLING BRITAIN'S
EXIT FROM THE EUROPEAN
UNION?



Base: 1,001 British adults 18+, 25-28 October 2019



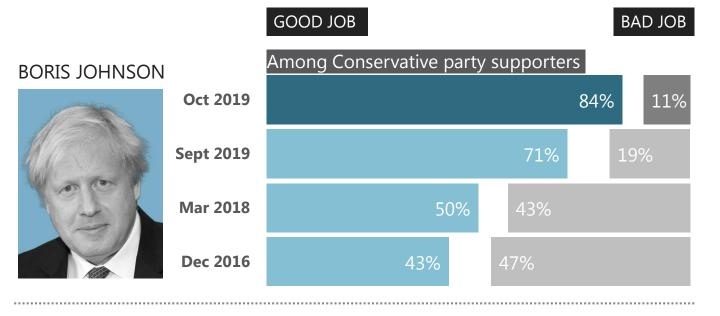
**Ipsos MORI** 

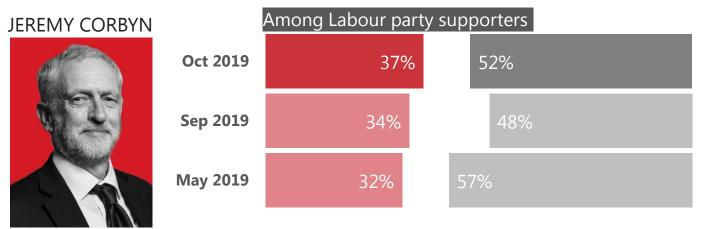
Source: Ipsos MORI Political Monitor

## Handling Britain's exit from the European Union

## Among own party supporters

DO YOU THINK EACH OF
THE FOLLOWING HAS DONE
A GOOD JOB OR A BAD JOB
AT HANDLING BRITAIN'S
EXIT FROM THE EUROPEAN
UNION?





Base: 1,001 British adults 18+, 25-28 October 2019

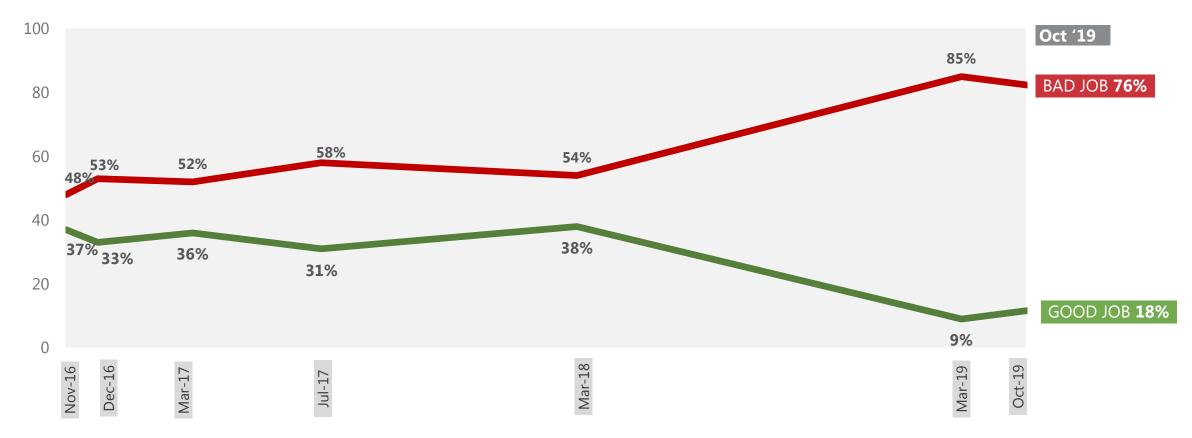


**Ipsos MORI** 

**Source:** Ipsos MORI Political Monitor

## Handling Britain's exit from the European Union The Government

DO YOU THINK EACH OF THE FOLLOWING HAS DONE A GOOD JOB OR A BAD JOB AT HANDLING BRITAIN'S EXIT FROM THE EUROPEAN UNION?



Base: c.1.000 British adults each month

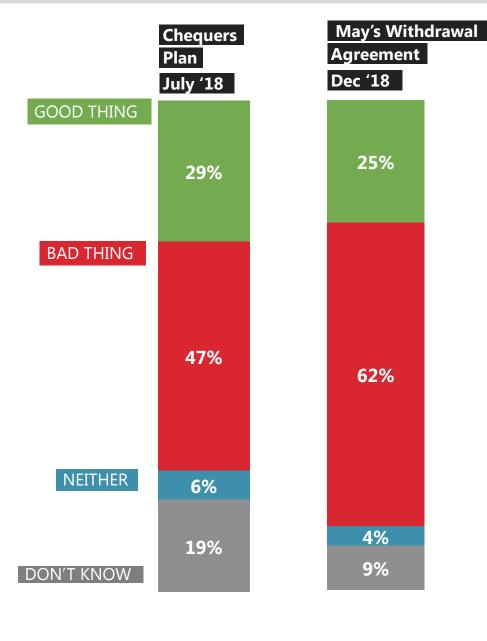


Source: Ipsos MORI Political Monitor



AS YOU MAY KNOW, THE GOVERNMENT AND THE EUROPEAN UNION HAVE REACHED AN AGREEMENT ON THE TERMS OF BRITAIN'S WITHDRAWAL FROM THE EUROPEAN UNION. FROM WHAT YOU KNOW OR HAVE HEARD, DO YOU THINK IT WOULD BE A GOOD THING OR BAD THING FOR THE UK AS A WHOLE TO WITHDRAW FROM THE EU ON THESE TERMS?

\*Chequers: And from what you know or have heard, do you think Theresa May's plan for Britain's future relationship with the European Union (also known as The Chequers plan) would be a good thing or bad thing for the UK as a whole?



Source: Ipsos MORI Political Monitor

Johnson's Withdrawal

Agreement

38%

44%

4%

13%

Oct '19

Base: 1,001 British adults 18+, 25-28 October 2019

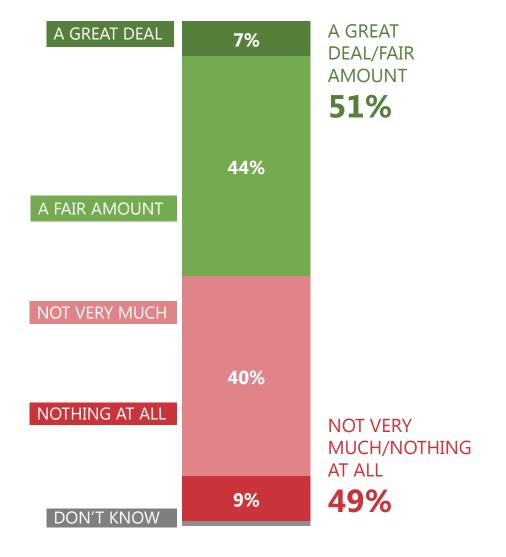


**Ipsos MORI** 



## Public knowledge of the Withdrawal Agreement

AND HOW MUCH, IF ANYTHING,
WOULD YOU SAY YOU KNOW
ABOUT THE PROPOSED
AGREEMENT ON THE TERMS OF
BRITAIN'S WITHDRAWAL FROM THE
EUROPEAN UNION?



Base: 1,001 British adults 18+ 25-28 October 2018



**Ipsos MORI** 

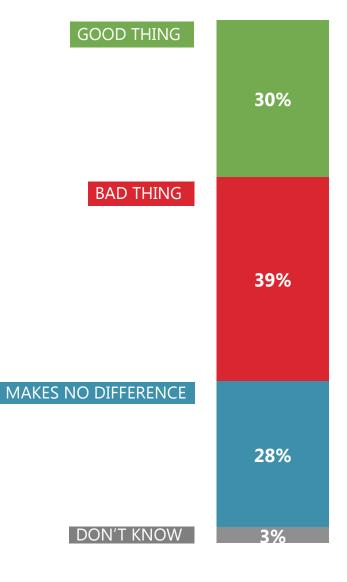
Source: Ipsos MORI Political Monitor



## Impact of a Brexit extension beyond October 31st

AS YOU MAY KNOW, BRITAIN WAS

SCHEDULED TO LEAVE THE EUROPEAN UNION
ON OCTOBER 31<sup>ST</sup>. IF BRITAIN DOES NOT
LEAVE THE EU ON OCTOBER 31<sup>ST</sup>, DO YOU
THINK THAT WILL BE A GOOD THING OR A
BAD THING FOR THE COUNTRY, OR WILL IT
MAKE NO DIFFERENCE?



Base: 1,001 British adults 18+, 25-28 October 2019

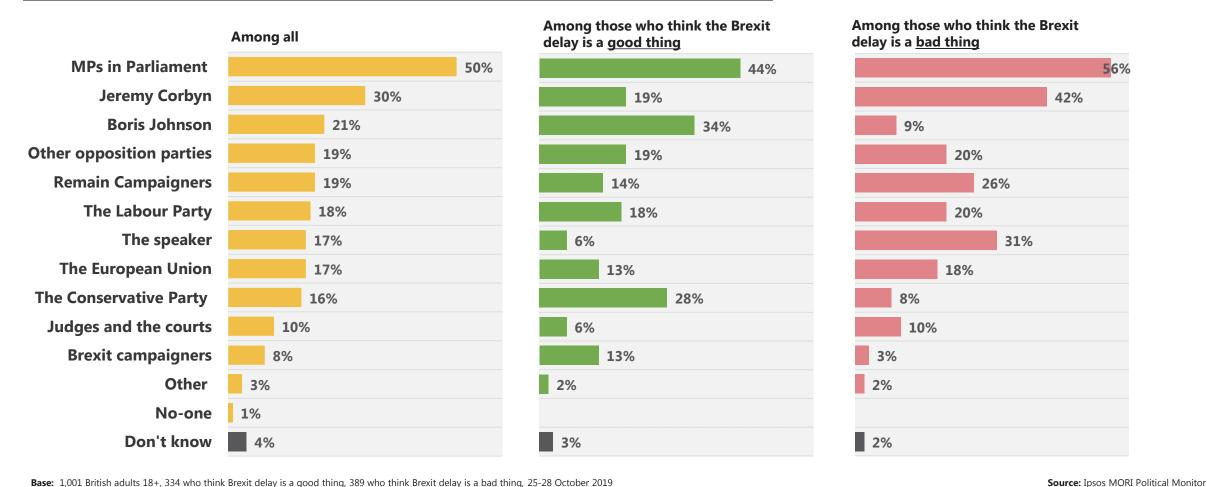


**Ipsos MORI** 

Source: Ipsos MORI Political Monitor

## Responsibility for delaying Britain leaving the European Union

AND IF BRITAIN DOES NOT LEAVE THE EUROPEAN UNION BY 31<sup>ST</sup> OF OCTOBER, WHICH TWO OR THREE OF THE FOLLOWING, IF ANY, DO YOU THINK WOULD BE MOST RESPONSIBLE FOR THIS DELAY?

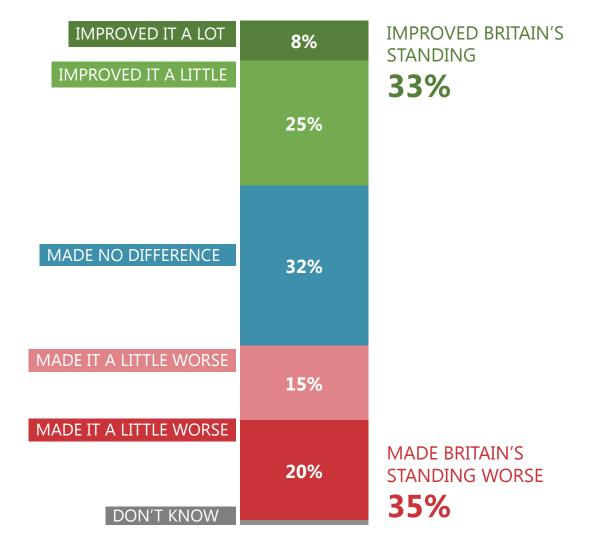


Base: 1,001 British adults 18+, 334 who think Brexit delay is a good thing, 389 who think Brexit delay is a bad thing, 25-28 October 2019



## Boris Johnson's impact on Britain's standing in the world

SINCE BORIS JOHNSON BECAME PRIME MINISTER, WHAT EFFECT, IF ANY, DO YOU THINK HE HAS HAD ON BRITAIN'S STANDING IN THE WORLD? DO YOU THINK HE HAS:



Base: 1,001 British adults 18+ 25-28 October 2018



Source: Ipsos MORI Political Monitor

