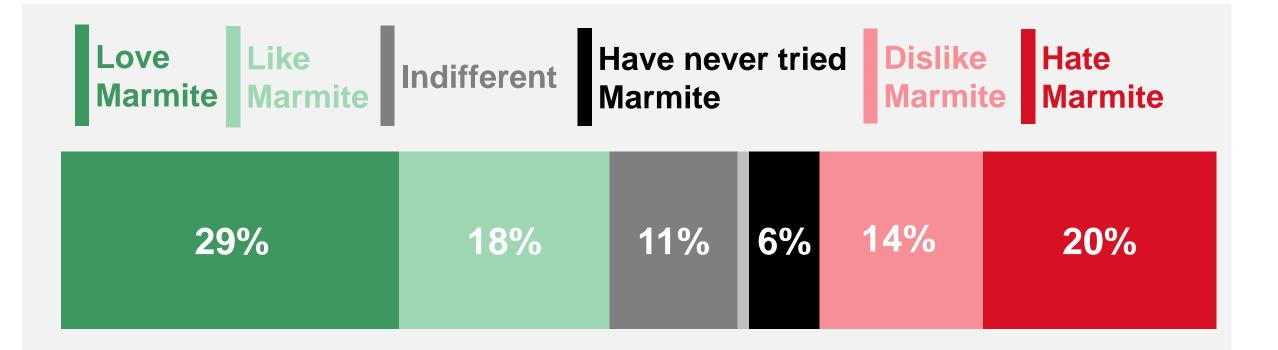
Marmite

August 2022



94% of Adults have tried Marmite. 47% love or like Marmite, whereas 34% dislike or hate it

Which of the following statements best reflects how you feel about Marmite?

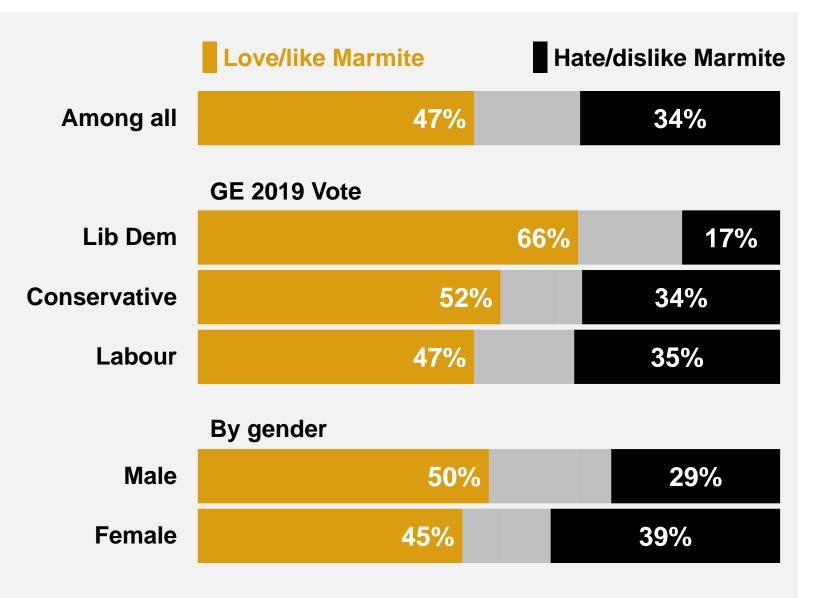


Base: 1,000 Online British adults aged 18-75, 25th - 26th August 2022



Two thirds of Lib **Dem voters claim** to like or love Marmite, whereas around half of Conservative and Labour voters like or love it.

Which of the following statements best reflects how you feel about Marmite?



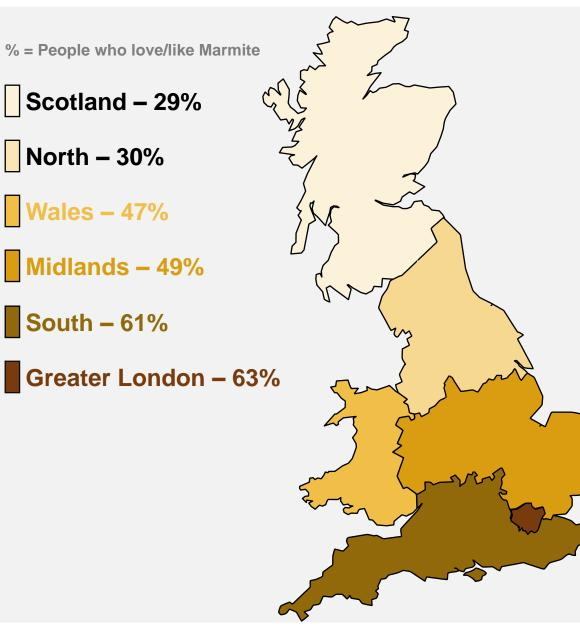
Base: 1,000 Online British adults aged 18-75, 25th – 26th August 2022



Marmite : The Great North South Divider

Most popular in Greater London and the South with 6 in 10 claiming to love/like it. Its popularity declines moving Northwards with only 1 in 3 love or like it in Scotland and the North.

Which of the following statements best reflects how you feel about Marmite?



Base: 1,000 Online British adults aged 18-75, 25th - 26th August 2022



47% of **British Adults** Love/like Marmite, whereas 34% dislike/hate it.



Technical notes

- The research was carried out by Ipsos.
- Ipsos interviewed a representative quota sample of 1,000 adults aged 18-75 in the Great Britain using its online FastFacts platform from 25th to 26th August 2022.
- The sample obtained is representative of the population with quotas on:
 - o Age
 - \circ Gender
 - Region
 - Working Status
- The data has been weighted to the known offline population proportions for age crossed by gender, working status and social grade, and for government office region and education, to reflect the adult population of Great Britain.

For more information please contact the team at <u>ipsos.com/en-uk/omnibus-surveys</u>



Ipsos

Marmite 2022

For more information

Peter Cooper Research Director Peter.cooper@ipsos.com

William Edwards Graduate Research Executive William.Edwards@ipsos.com Ekaterina Mincheva Senior Research Executive Ekaterina.mincheva@ipsos.com

