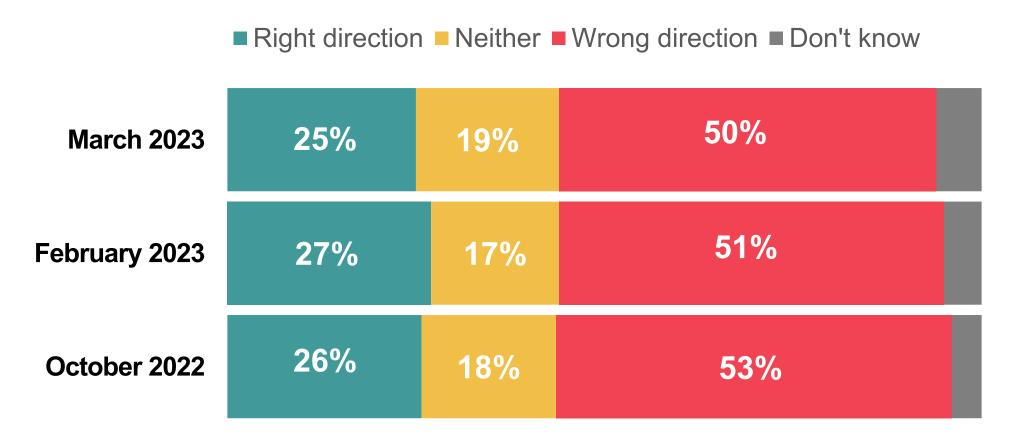




Direction of the country

Generally speaking, do you think things in Scotland are heading in the right direction or wrong direction?

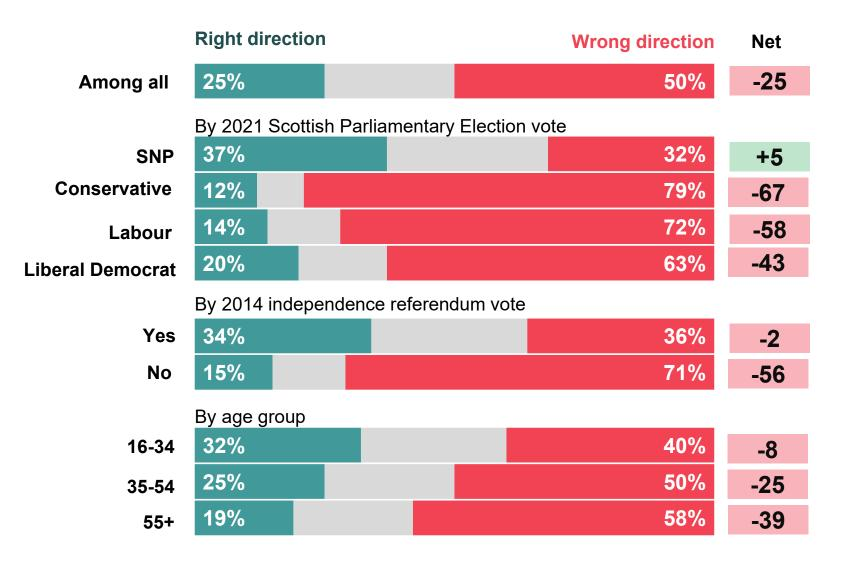


Base: 1,023 Scottish adults aged 16+ (Mar 2023) | 1,087 (Feb 2023) | 1,000 (Oct 2022)



Direction of the country

Generally speaking, do you think things in Scotland are heading in the right direction or wrong direction?

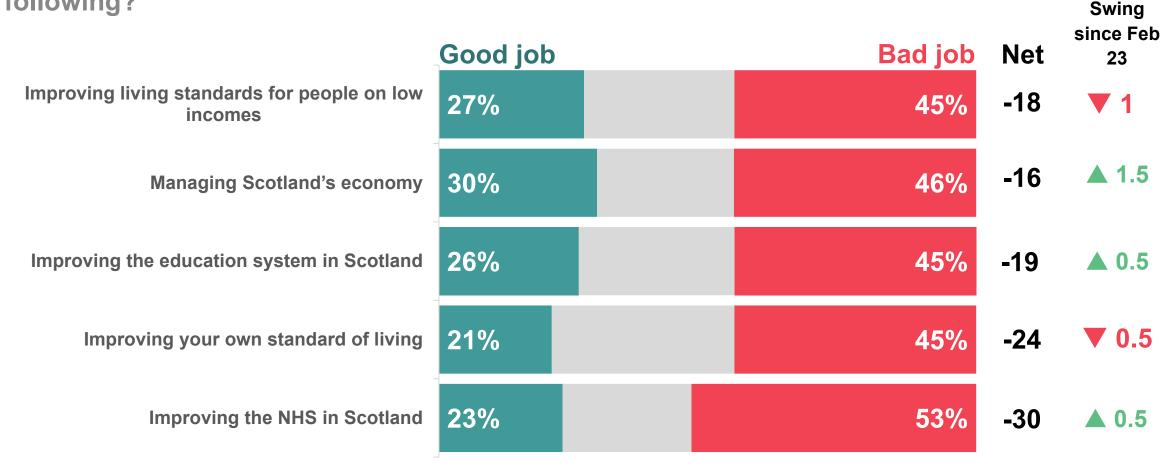


Base: 1,023 Scottish adults aged 16+, 17 March – 21 March 2023, including 2021 Scottish Parliament Election SNP voters (427), Conservative Party Voters (152), Labour Party Voters (164), Liberal Democrats (58); 2014 Independence referendum Yes voters (388), No voters (390); 16-34-year-olds (282), 35-54-year-olds (337), 55+ year olds (404).



Scottish Government performance

Since the Scottish Parliament elections in May 2021, to what extent, if at all, do you think the Scottish Government has done a good or bad job at each of the following?



Base: 1,023 Scottish adults aged 16+, 17 March – 21 March 2023

lpsos

Methods

- Ipsos interviewed a representative quota sample of 1,023 adults aged 16+ in Scotland.
- Interviews took place online between 17th and 21st March 2023.
- Data has been weighted to the known offline population proportions.
- Where results do not sum to 100%, this may be due to computer rounding, multiple responses, or the exclusion of "don't know" categories.
- All polls are subject to a wide range of potential sources of error.



psos

Scotland Political Pulse March 2023

For more information

Emily Gray
Managing Director
emily.gray@ipsos.com

Tom Coyle
Research Executive
tom.coyle@ipsos.cor

Sally Abernethy
Research Manager
sally.abernethy@ipsos.com

Rachel Ormston
Research Director
Rachel Ormston@ipsos.com

