

SATISFACTION

With government and party leaders

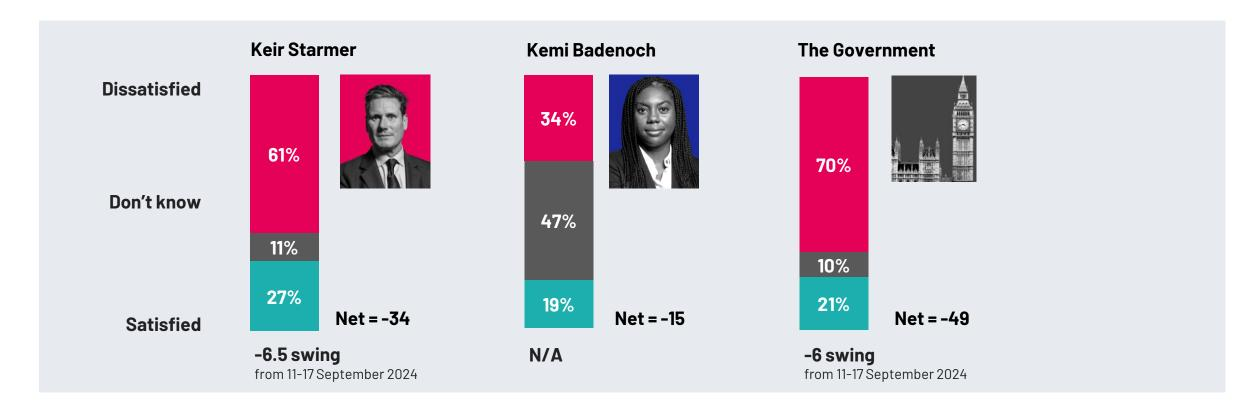






Satisfaction with leaders and the Government: December 2024

Are you satisfied or dissatisfied with the way.... is running the country / doing his job as Prime Minister /Leader of the Conservative Party?



Base: 1,028 British adults 18+, 27th November - 4th December 2024. Swing is calculated as the average of change in % "satisfied" and % "dissatisfied"

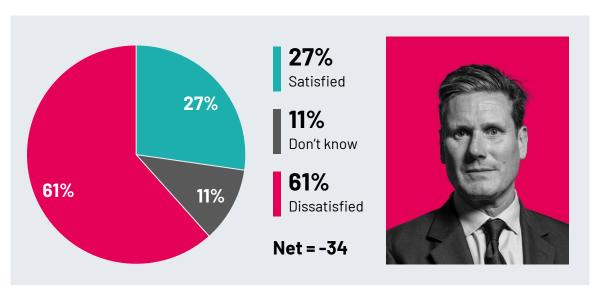


Keir Starmer: Satisfaction

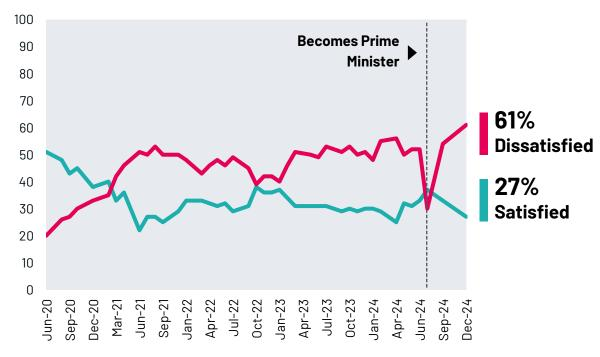
Are you satisfied or dissatisfied with the way Keir Starmer is doing his job as Prime Minister

December 2024

Among all



June 2020 - December 2024



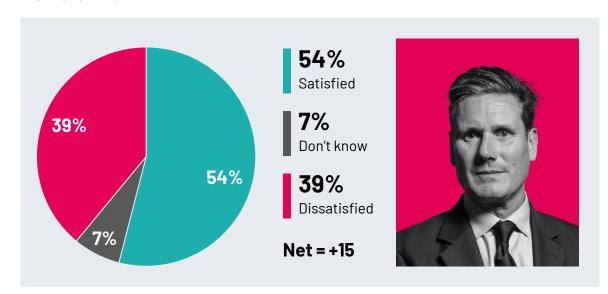
Base: 1,028 British adults 18+, 27th November - 4th December 2024

lpsos

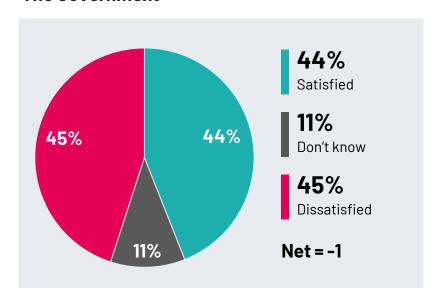
Satisfaction with Starmer and the Government among Labour voters

Are you satisfied or dissatisfied with the way.... is running the country / doing his job as Prime Minister? **Among 2024 Labour voters**

Keir Starmer



The Government

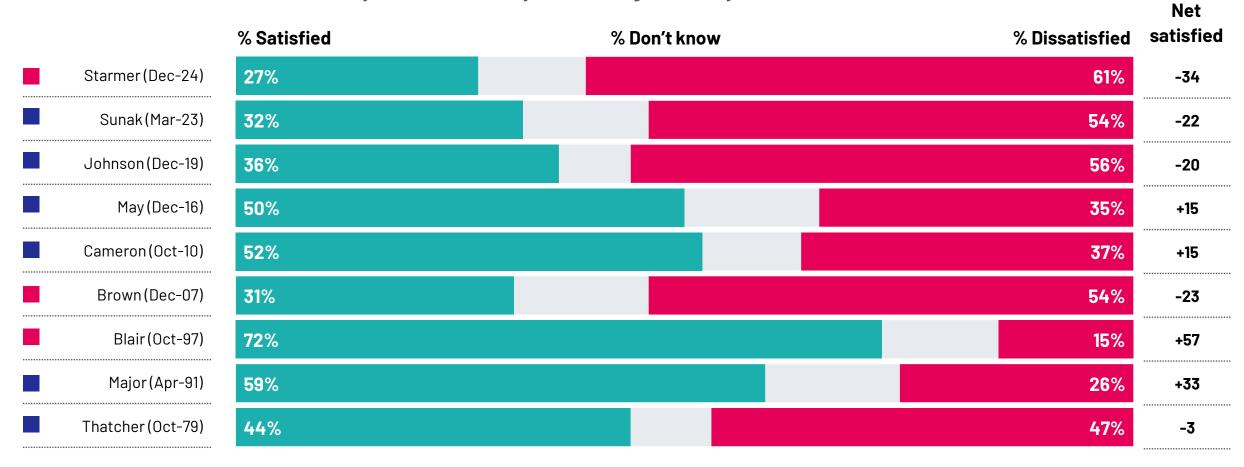


Base: 283 British adults 18+ who voted for Labour at the 2024 General Election, 27th November - 4th December 2024



Satisfaction with Prime Minister: After 5 months as Prime Minister

How satisfied or dissatisfied are you with the way ... is doing his/her job as Prime Minister?



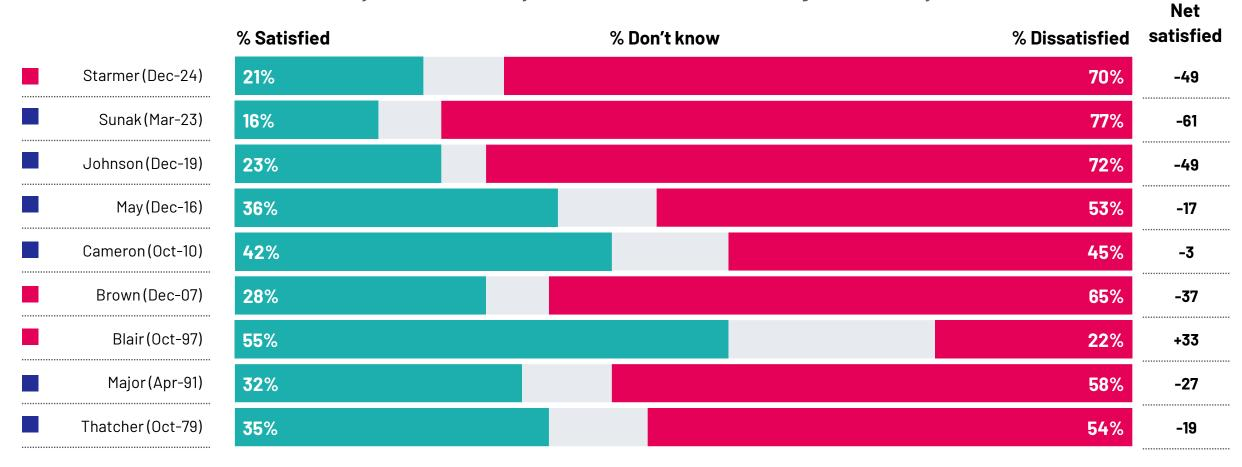
Note: Data collected prior to February 2008 was collected via face-to-face methodology; data collected from February 2008 was via telephone **Base:** c.1,000 British adults each month



^{*} Data has been taken from the survey closest to 5 months after they became Prime Minister

Satisfaction with Government: After 5 months

How satisfied or dissatisfied are you with the way the Government is running the country?



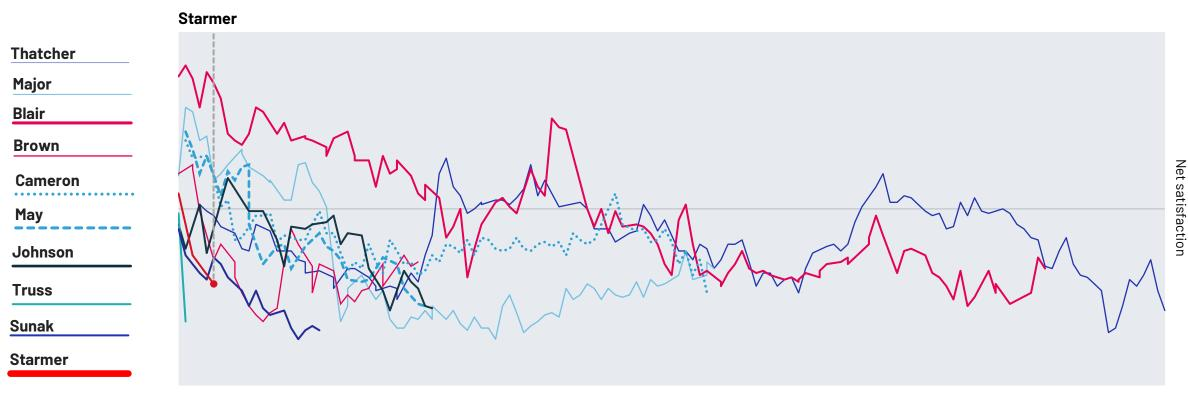
Note: Data collected prior to February 2008 was collected via face-to-face methodology; data collected from February 2008 was via telephone **Base:** c.1,000 British adults each month

3

^{*} Data has been taken from the survey closest to 5 months since the new Government was formed.

Net satisfaction with Prime Ministers (1979-2024)

How satisfied or dissatisfied are you with the way ... is doing his/her job as Prime Minister?



Number of months after becoming prime minister

Note: Data collected prior to September 2008 was collected via face-to-face methodology; data collected from September 2008 was via telephone

Base: c.1,000 British adults each month



Net satisfaction with the Government (1979 - 2024)

How satisfied or dissatisfied are you with the way the government is running the country?

Blair's gov

Cameron's gov

May's gov

Thatcher's gov

Brown's gov

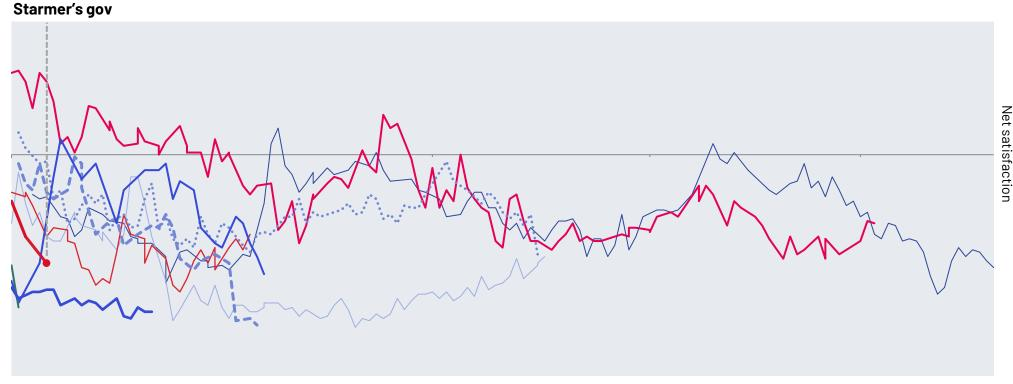
Major's gov

Johnson's gov

Truss' gov

Sunak's gov

Starmer's gov



Number of months after assuming government

Note: Data collected prior to September 2008 was collected via face-to-face methodology; data collected from September 2008 was via telephone

Base: c.1,000 British adults each month

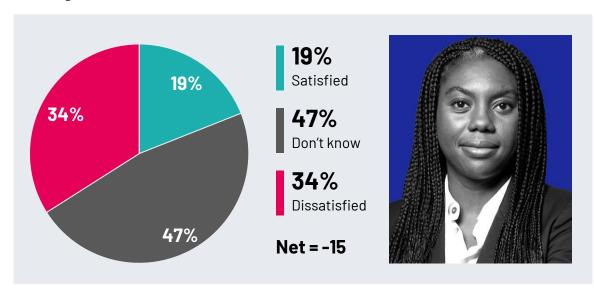


Kemi Badenoch: Satisfaction

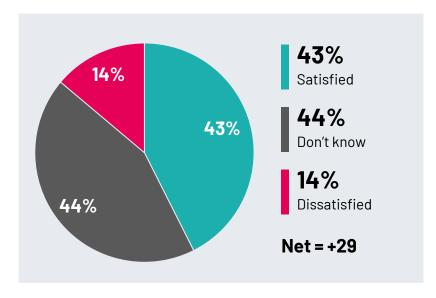
Are you satisfied or dissatisfied with the way Kemi Badenoch is doing her job as leader of the Conservative Party?

December 2024

Among all



Among 2024 Conservative voters

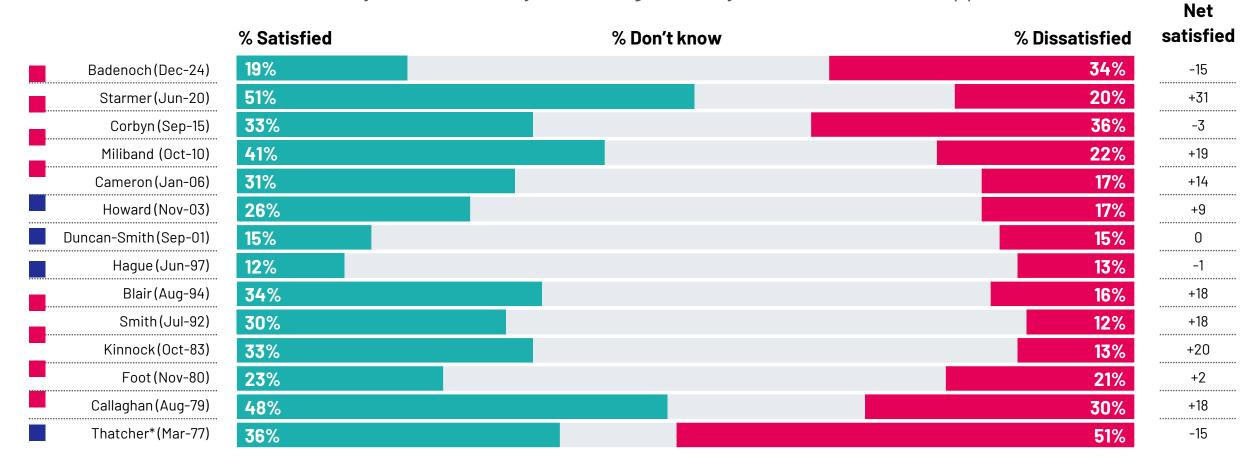


Base: 1,028 British adults 18+, 27th November - 4th December 2024

Ipsos

Satisfaction with Leader of Opposition: First Ipsos rating

How satisfied or dissatisfied are you with the way ... is doing his/her job as Leader of the Opposition



Note: Data collected prior to February 2008 was collected via face-to-face methodology; data collected from February 2008 was via telephone **Base:** c.1,000 British adults each month

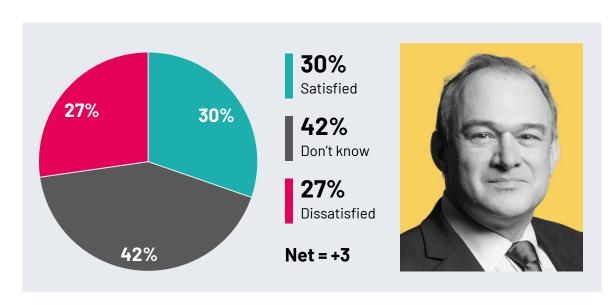


^{*} Margaret Thatcher became Leader of the Opposition in February 1975. The rating shown represents the first time she was asked about

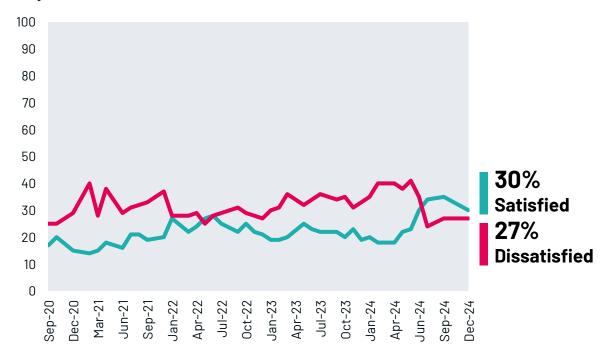
Ed Davey: Satisfaction

Are you satisfied or dissatisfied with the way Ed Davey is doing his job as leader of the Liberal Democrats?

December 2024



September 2020 - December 2024



Base: 1,028 British adults 18+, 27th November - 4th December 2024

lpsos

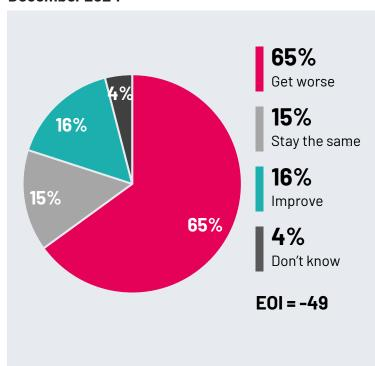
THE ECONOMY

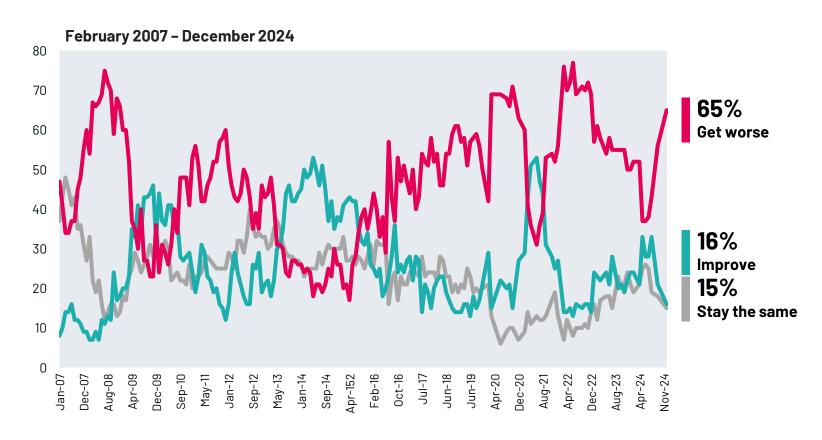


Economic Optimism Index

Do you think that the general economic condition of the country will improve, stay the same or get worse over the next 12 months?

December 2024



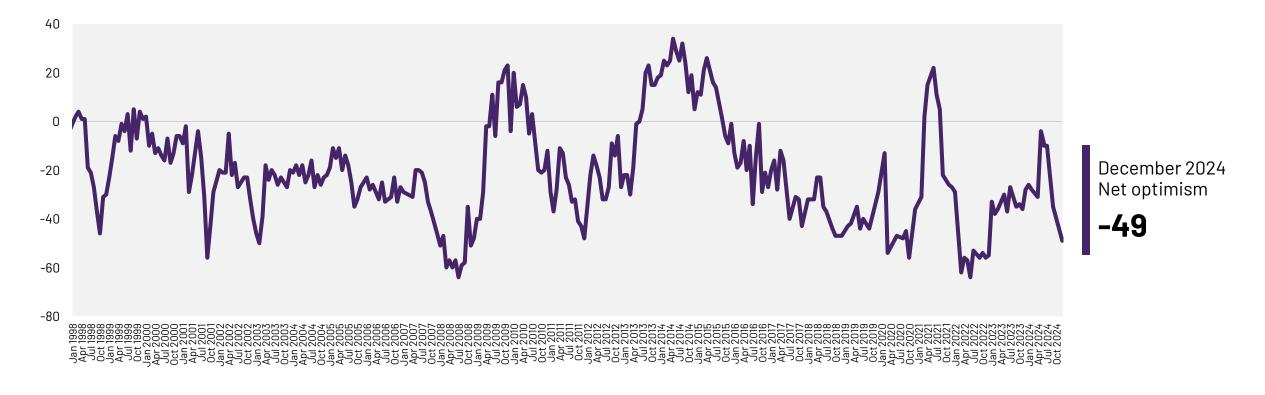


Base: 1,028 British adults 18+, 27th November - 4th December 2024

lpsos

Economic Optimism Index (1998-2024)

Do you think that the general economic condition of the country will improve, stay the same or get worse over the next 12 months?

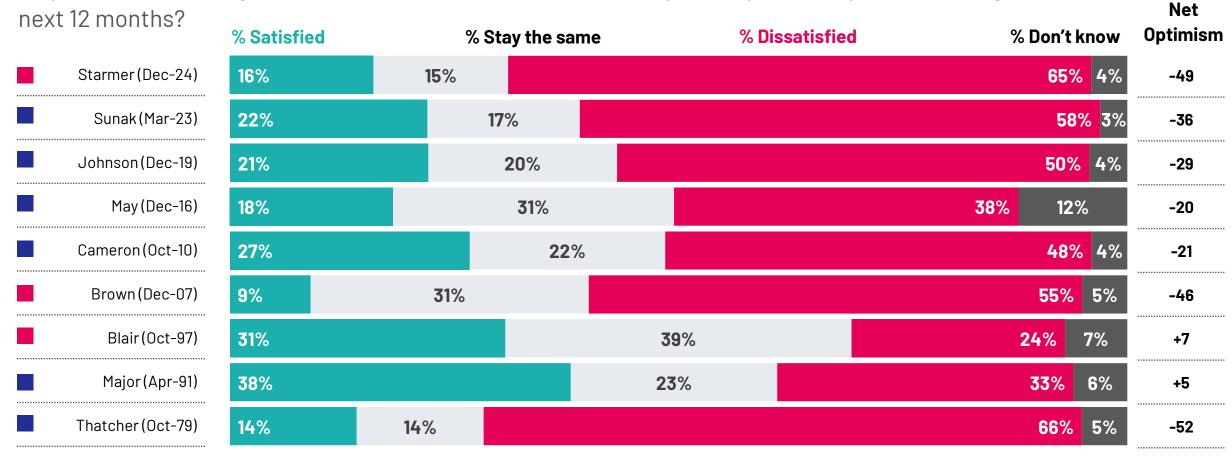


Base: c.1,000 British adults 18+ each month



Economic Optimism: After 5 months

Do you think that the general economic condition of the country will improve, stay the same or get worse over the



Note: Data collected prior to February 2008 was collected via face-to-face methodology; data collected from February 2008 was via telephone **Base:** c.1,000 British adults each month

lpsos /

^{*} Data has been taken from the survey closest to 5 months since the new Government was formed.

lpsos

December 2024 Political Monitor

For more information

Gideon Skinner

Research Director gideon.skinner@ipsos.com

Keiran Pedley

Research Director keiran.pedley@ipsos.com

Laura King

Research Executive laura.king@ipsos.com

Cameron Garrett

Research Director cameron.garrett@ipsos.com

Ben Roff

Senior Research Executive ben.roff@ipsos.com

